1500AJP UILTRA SERIES BOOM LIFT



Performance

Platform Height	150 ft	45.72 m
Horizontal Outreach	75 ft	22.86 m
Up and Over Height	60 ft	18.29 m
Swing	360° Continuous	
Platform Capacity-Restricted	1,000 lb	454 kg
Platform Capacity-Unrestricted	600 lb	272 kg
Platform Rotator	180° Hydraulic	
Jib Length	8 ft	2.4 m
Jib Range of Articulation	130° (+75, -55)	
Jib Horizontal Rotation	125° (55 right, 70 left)	
Weight ¹	57,400 lb	26,039 kg
Max. Ground Bearing Pressure	120 psi	83.7 kg/cm ²
Drive Speed	2.8 mph	4.5 km/h
Gradeability	40%	
Tilt Cut Out	5°	
Turning Radius (Inside)		
Axles Retracted	23 ft 4 in.	7.12 m
Axles Extended	7 ft 6 in.	2.3 m
Turning Radius (Outside)	24 (1.2.1	0.50
Axles Retracted Axles Extended	31 ft 3 in. 21 ft 8 in.	9.52 m 6.6 m
	2111 0 111.	0.0 111
Tailswing Tower up	0	
Tower down	8 ft 2 in.	2.49 m
		•

Standard Specifications

Power Source

Diesel Engine Deutz TCD 3.6L Tier IV F Fuel Tank Capacity	99.8 hp 45 gal	74.4 kW 170 L	
Hydraulic System	. 3.	•	
Hydraulic Tank Capacity	93 gal	352 L	
Tires			

Standard Features

Articulating Jib

Standard

- Dual Rated Capacities (600/1,000 lb)
- Drive-Out Extendable Axles
- 180° Hydraulic Platform Rotator
- AC Receptacle in Platform
- Tilt Light and Alarm
- Swing-Out Engine Tray
- 12V-DC Auxiliary Power
- Hourmeter
- Control ADE® System
- Hydrostatic Drive
- · Proportional Controls
- SkyGuard SkyLine™

• Dual USB Power Outlet

445/50D710 24 ply Foam-Filled

- Gull-Wing Steel Hoods
- 445/50D710 Foam-Filled Rim Protector Lug Tread Tires
- Platform Console Machine Status Light Panel²
- Lifting/Tie Down Lugs
- Engine Distress Warning/Shutdown— Selectable via JLG Analyzer
- All Motion Alarm
- LCD Panel at Operator's Platform Contol Console
- Quick Stik®
- Load Sensing System (LSS)



• Special Hydraulic Oils

Accessory Packages:
 SkyWelder®

- SkyPower® Package — 7500 Watt

Generator Power Cable to Platform

SkySense[™]

Accessories & Options

- 36 x 72 in. (.91 x 1.83 m) Platform
- Inward Self-Closing Swing Gate
- Light Package³
- Soft Touch System
- Cold Weather Start Kit⁴
- Hostile Environment Kit⁵
- Flashing Amber Beacon
- Cold Package Plus⁶
- Fall Arrest Platform
- Tool Tray
- 1. Certain options or country standards increase weight.
- 2. Provides indicator lights at platform control console for system distress, fuel level, low fuel, 5 degree tilt light and foot switch status.
- 3. Includes platform work lights, head and tail lights, amber beacon.
- 4. Includes engine block heater, battery heater and oil tank heater.
- 5. Includes console cover, boom wipers and cylinder bellows.
- 6. Includes extreme cold engine oil, fuel conditioner, engine block heater, battery blanket, glow plugs, hydraulic tank heater, oversized footswitch and arctic hydraulic oil priced separately.

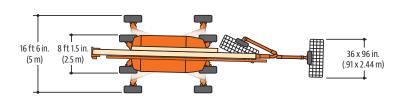
Additional accessories and options available via JLG Aftermarket.

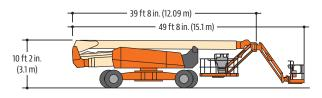
1500AJP ULTRA SERIES BOOM LIFT



Dimensions

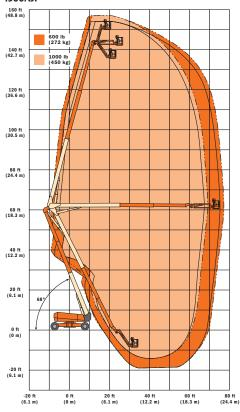
All dimensions are approximate.





Reach Diagram





The JLG "1 & 5" Warranty

JLG Industries, Inc. backs its products with its exclusive "1 & 5" Warranty. We provide coverage for one (1) full year and cover all specified major structural components for five (5) years. Due to continuous product improvements, we reserve the right to make specification and/or equipment changes without prior notification. This machine meets or exceeds applicable ANSI and CSA requirements based on machine configuration as originally manufactured for intended applications. Please reference the serial number plate on the machine for additional information.



JLG Industries, Inc.

1 JLG Drive McConnellsburg, PA 17233-9533 Telephone 717-485-5161 Toll-free in US 877-JLG-LIFT Fax 717-485-6417

www.jlg.com

An Oshkosh Corporation Company